Bronze Y-pattern Swing Check Valve Solder Connection • 300 WOG • Class 150





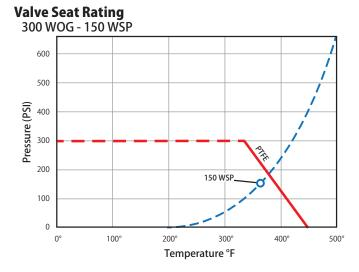
S-511

Features

- Constructed of 85-5-5 bronze
- Can be installed in the vertical or horizontal position

Approvals

- MSS SP-80
- ASME/ANSI B16.18



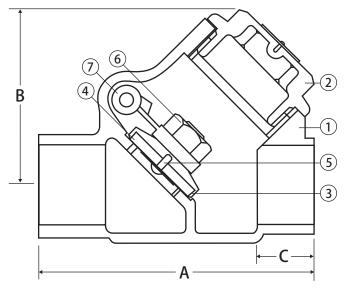
Recommended Install: 5 pipe diameter minimum downstream from pump discharge or changes in direction to avoid flow turbulence. Flow straighteners may be required in extreme cases.

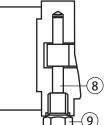
Note: On pump discharge, the preferred check valves are: inline spring assisted checks

Jomar Y-pattern Check Valves may be installed in both horizontal and vertical lines with upward flow or in an intermediate position. They will operate satisfactory in a declining plane (no more than 15°).



WARNING: This product can expose you to chemicals including lead, which is known to the State of California to cause cancer, and lead, which is known to the State of California to cause birth defects or other reproductive harm. For more information go to www.P65Warnings.ca.gov.





Material Specifications

No.	Part	Materials		
1	Body	Bronze		
2	Сар	Bronze		
3	Disc	Bronze		
4	Seat	PTFE		
5	Seat Screw	Brass		
6	Seat Nut	Brass		
7	Hinge Arm	Bronze		
8	Hinge Pin	Brass		
9	Hinge Screw	Brass		

Dimensions					
Size	Α	В	С		
1/2"	2.60	1.77	0.50		
3/4"	3.39	1.97	0.75		
1"	4.09	2.28	0.91		
1-1/4"	4.72	2.67	0.97		
1-1/2"	5.39	2.95	1.09		
2"	6.69	3.70	1.34		
2-1/2"	7.64	4.55	1.47		
3"	8.74	5.37	1.66		
	Size 1/2" 3/4" 1" 1-1/4" 1-1/2" 2" 2-1/2"	Size A 1/2" 2.60 3/4" 3.39 1" 4.09 1-1/4" 4.72 1-1/2" 5.39 2" 6.69 2-1/2" 7.64	Size A B 1/2" 2.60 1.77 3/4" 3.39 1.97 1" 4.09 2.28 1-1/4" 4.72 2.67 1-1/2" 5.39 2.95 2" 6.69 3.70 2-1/2" 7.64 4.55		